

IFJ50 – ID 80mm IFJ60 – ID 100mm IFJ70 – ID 125mm

Ex d IIC T6













## **Characteristics**

#### **Enclosure**

Aluminium LM-6 - powder coated

#### **Cable Entry**

M20 x 1.5 Pitch – 2 Nos.

### **Applicable Use**

- Zone 1 & Zone 2
- · Gas group IIA, IIB, IIC,
- Temperature class T6

## Weight

• 0.5 Kg, 0.7 Kg, 1.0 Kg

## **Standards Compliance**

- IS/IEC 60079-1:2014
- IS/IEC 60079-0:2011
- IS/IEC 60529: 2001
- Cat. No.: ILS/JB/087

#### Mounting

• Wall / STRUCTURE

#### Installation

· Easy installation

## Features

- Fire & Ignition proof.
- AL die-cast LM-6 housing.
- Two earthing for better safety-internal & external.
- Neoprene gasket for trouble long life.
- · External hardware made of SS.
- High rating contacts 10A, 415 V AC
- Highly reliable professional design.

## Description

- 4 way terminal block installed inside
- 32A ,24 to 415 V AC/DC 50/60 Hz
- Wall or structure mountable
- Finish Epoxy powder coated
- Cable Entries: M20 X 4 Nos.

# **Applications**

- Chemical, paint, fertilizer industries,
- · Oil & gas, refinery, petrochemicals,
- LPG bottling, pharmaceutical
- Steel, Cement industries, Mines



24V to 415V AC/DC,50/60 Hz



32 A / 50A / 100A Terminal Block – 4 way



Ta: -10°C to 45°C

# **Housing Color**



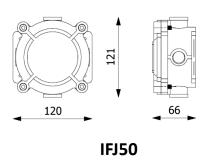
Powder Coated - Grey (RAL 7021)

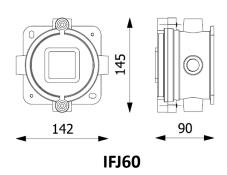
# Flameproof & Explosion proof Junction Box

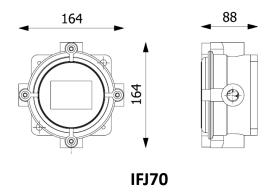


# **Product Code**

| Product Code         | Current<br>(A) | Voltage<br>(V) | Terminals                            | Weight |
|----------------------|----------------|----------------|--------------------------------------|--------|
|                      | (**)           | (*)            |                                      | (Kg)   |
| IFJ50-32A4W230VGM20  | 32A            | 240/415V AC    | 4 Way- Terminal Block - (2.5/4 Sqmm) | 0.5    |
| IFJ60-50A4W230VGM20  | 50A            | 240/415V AC    | 4 Way- Terminal Block - (2.5/4 Sqmm) | 0.7    |
| IFJ70-100A4W230VGM20 | 100A           | 240/415V AC    | 4 Way- Terminal Block - (2.5/4 Sqmm) | 1.0    |







# **Custom Order**







# **Accessories**

## **Optional at Extra Cost**

- Double Compression Cable Gland Brass/SS M20x1.5 Pitch
- Stopper Plug Brass/SS/MS M20x1.5 Pitch
- Canopy MS / GI Powder Coated / FRP Standard Paint